


# **PRODUCT SUBMITTAL**

Subr	mitted to:							
Proje	Project:							
Date	Date of Submittal:							
Subr	mitted by, Contact	name:						
Comp	Company:							
Addre	Address:							
Phon	e:							
Email								
	Approved	Approved as Noted	Not Approved					
Com	ments:							
By:	By: Date:							



#### Product Family - DRF - Self-Drilling Reduced Modified Truss Head Fine Thread

#### TABLE A

Item Number	Screw Size (#)	Length (in.)	Head Style	Head Diameter (in.)	ТРІ	Point Size	Coating	Maximum Total Drilling Thickness (in.)	Drive Type	Bulk Quantity
FP101875XD	10	3/4	Reduced MTH	0.344	18	3.5	Phosphate	0.210	X-Drive (SCR#1)	8,000
FP101875XDYZ	10	3/4	Reduced MTH	0.344	18	3.5	Yellow Zinc	0.210	X-Drive (SCR#1)	8,000
FP101875XDZ	10	3/4	Reduced MTH	0.344	18	3.5	Clear Zinc	0.210	X-Drive (SCR#1)	8,000
FP101875XDC3	10	3/4	Reduced MTH	0.344	18	3.5	GrabberGard®	0.210	X-Drive (SCR#1)	8,000
FP101875XDG	10	3/4	Reduced MTH	0.344	18	3.5	GrabberGard®	0.210	X-Drive (SCR#1)	8,000
FP121875XDC3	12	3/4	Reduced MTH	0.344	18	3	GrabberGard®	0.250	X-Drive (SCR#1)	8,000

Grabber screws manufactured in America are available as SPECIAL-ORDER INVENTORY. CONTACT GRABBER FOR CURRENT PRICE AND AVAILABILITY. For identification purposes, an "A" will added to the end of the item number and "Made in America" will be printed on the label.

Prefixes: C = Collated, X = 1-lb, VB = 5-lb, BP = Blister Pack

Description: Self-Drilling Reduced Modified Truss Head screw with 4-serrations under head (Size #10 has notched upper threads) used in heavy-gauge (see TABLE A - Maximum Total

Drilling Thickness) metal-to-metal applications. Self tapping drill point is designed for penetration into heavy-gauge metal.

Directions: Use a standard screwgun with a depth sensitive nose piece. Suggested screwgun specification for optimal performance - Size #10, up to 2,500 RPM, Size #12, up to 1,800

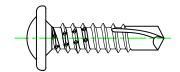
RPM. The head is fully seated when the bearing surface of the head is flush with the work surface. Overdriving may result in failure of the fastener.

Corrosion: For Corrosion Resistance Testing Results, see TABLE B.

Certifications: All GRABBER® screw products are manufactured in facilities that are ISO 9001 certified. DRF fasteners comply with ASTM C1513 requirements.

### **DRF - Self-Drilling Reduced Modified Truss Head Fine Thread**









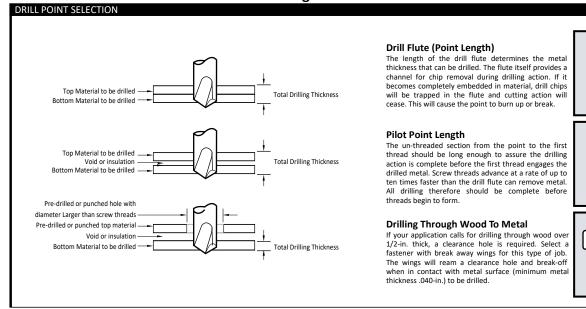
**TABLE B** 

CORROSION RESISTANCE TESTING RESULTS						
Finish	Test	Standard/Protocol	Results (minimum)			
Gray Phosphate	Salt Spray	ASTM B117	48 hours, no red rust			
(Z) Clear Zinc	Salt Spray	ASTM B117	12 hours, no red rust			
(YZ) Yellow Zinc	Salt Spray	ASTM B117	24 hours, no red rust			
(G, C3) GrabberGard	Salt Spray	ASTM B117	1,000 hours, no red rust			

NOTE: Salt Spray Testing (SST) results are not intended to predict corrosion resistance in real-world environments. The ASTM B117 standard for SST is recognized industry-wide as an effective tool to compare different metals and different metal coatings in a tightly controlled highly corrosive environment for specific periods of time. For more information about corrosion resistance, see the *Grabber Guide to Corrosion Resistance for Fasteners*.

Grabber's approved mills keep tight control over all production standards and processes. Grabber's mills are ISO 9001 ensuring Grabber fasteners meet or exceed the highest industry standards.

## **Self-Drilling Screw Selection Guide**



#### TRADEMARKS:

The following trademarks used herein are owned by Grabber Construction Products, Inc.:

GRABBER\*

GrabberGard<sup>®</sup>

#### NOTICE:

We shall not be liable for incidental and consequential damages, directly or indirectly sustained, nor for any loss caused by application of these goods not in accordance with current printed instruction or for other than the intended use. Our Liability is expressly limited to replacement of defective goods. Any claim shall be deemed waived unless made in writing to us within thirty (30) days of the date it was or reasonably should have been discovered.

Flute

Pilot

Point

Length

Winged

Point

Length